## Half Year Results Announcement 11 November 2014





## Agenda



- Overview
- Financial Review
- Operational Review

#### **Overview**



- Improving trend in order intake
- Strengthening markets in US and UK offsetting weaker Asia performance
- Strong order book for delivery in second half
- Continued FX pressure
- Good contribution from Andor Technology
- Healthy new product introduction pipeline

#### **Orders Overview**



#### North America

- Increased budgets for high-technology
- Opportunities for growth in US healthcare market

#### Europe

- Growth across all sectors
- Completion of the ITER contract

#### Asia

- Growth in China
- Softening in demand for Nanotechnology Tools in Japan



The Business of Science®

## Financial Review Kevin Boyd

© Oxford Instruments 2014 Page 5

## **Financial Highlights**



				Organic change
	2014/15	2013/14	Change	at CER
Orders (£m)	201.5	168.0	19.9%	7.4%
Revenues (£m)	178.5	166.3	7.3%	-5.9%
Gross Margin (%)	44.1%	45.0%	-90bps	
Operating profit (£m)*	18.9	22.0	-14.1%	
Return On Sales (%)	10.6%	13.2%	-260bps	
Adjusted profit before tax (£m)*	15.4	20.6	-25.2%	
Adjusted tax rate (%)*	23.0%	21.0%	+200bps	
Adjusted EPS (pence)*	20.9	28.6	-25.2%	
Dividend (pence)	3.7	3.4	10.1%	
Net Cash (£m)	(137.5)	32.2	(169.7)	

<sup>\*</sup>Adjusted numbers are stated to give a better understanding of the underlying business. Details of adjusting items can be found in Note 2 of the Half Year Report

## **Sector Split**

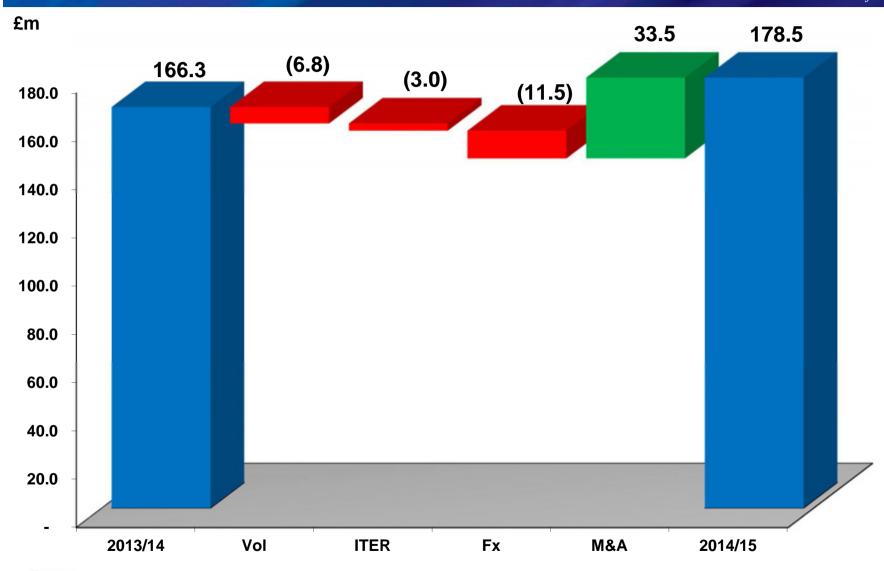


£m	Nanotechnology Tools		Industrial Products		Service		Total	
	14/15	13/14	14/15	13/14	14/15	13/14	14/15	13/14
Sector orders*	115.7	79.6	53.2	54.5	33.2	34.9	201.5	168.0
Sector revenue*	92.8	77.1	54.5	58.0	31.7	32.3	178.5	166.3
Trading profit	6.6	7.4	5.5	8.1	6.8	6.5	18.9	22.0
Return on sales	7.1%	9.6%	10.1%	14.0%	21.5%	20.1%	10.6%	13.2%
Revenue Growth	20.4%		-6.0%		-1.9%		7.3%	
CER Organic	-13.7%		-0.7%		1.9%		-5.9%	

<sup>\*</sup>includes inter-sector values

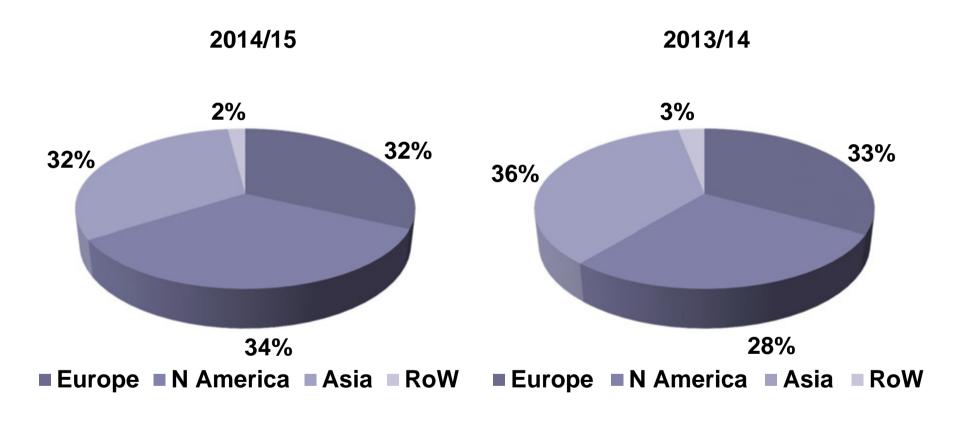
## Sales Bridge





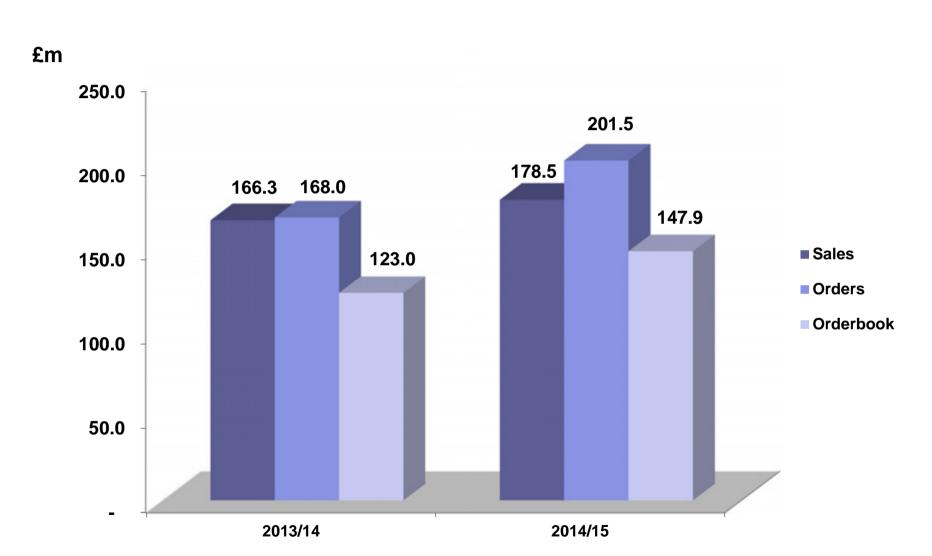
#### Sales by Geography





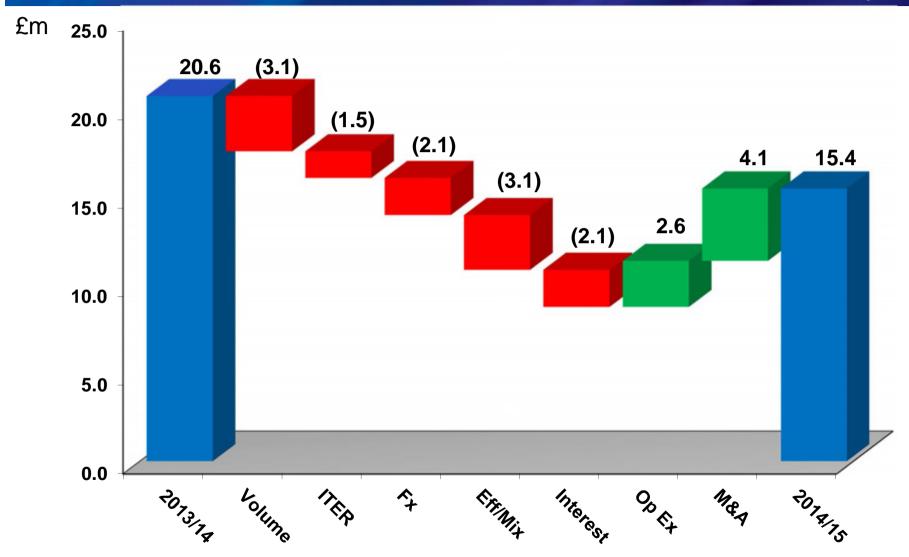
#### Sales, Orders & Orderbook





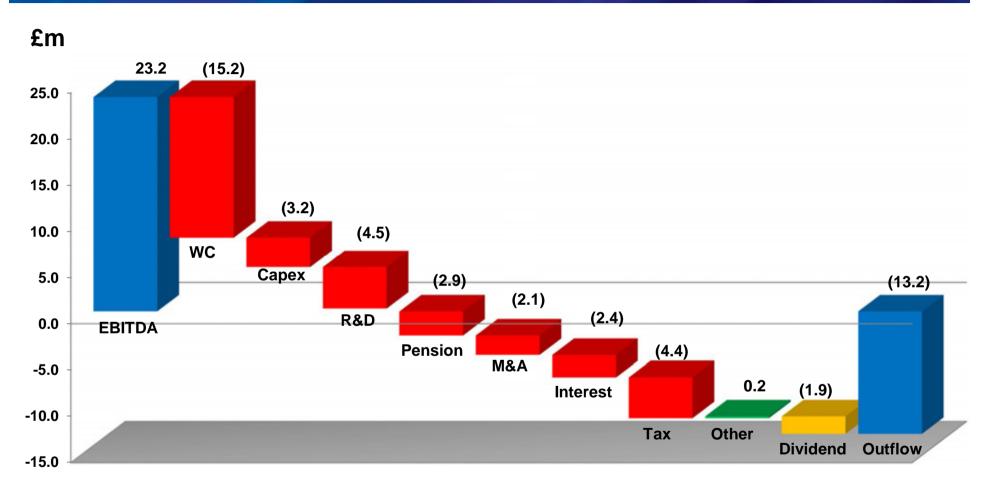
#### **Profit Bridge**





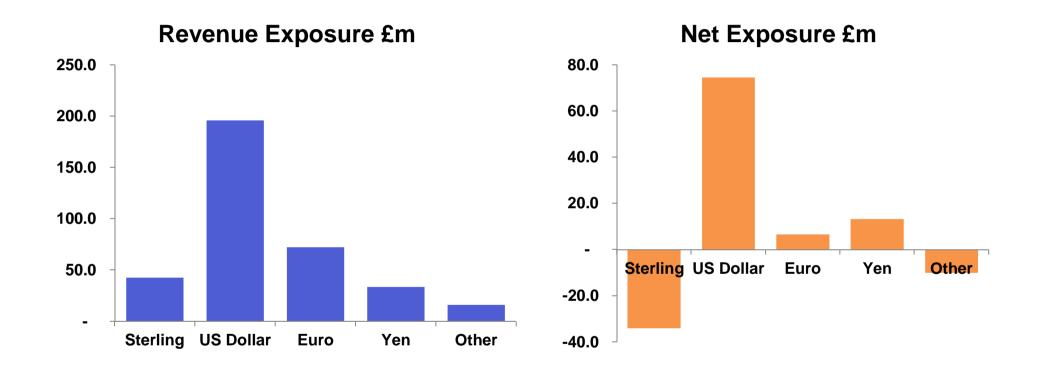
#### Cash





#### **Annual Currency Exposure (2013/14)**







The Business of Science®

# Operational Review Jonathan Flint

© Oxford Instruments 2014 Page 14

#### **Our Businesses**



The Business of Science®

#### **Nanotechnology Tools**

High-performance technology products

- NanoSolutions
- NanoCharacterisation

#### **Industrial Products**

Analytical instruments and high technology components

- Industrial Analysis
- Industrial Components

#### **Service**

Service, support, training, refurb, consumables, accessories

- OI Healthcare
- OiService own products

#### **Nanotechnology Tools**

highest technology products serving research and industrial customers in the public and private sectors



- Increased demand from Quantum Information Processing research
- Growth in 2D materials applications
- Expansion into Life Science markets
- Links with Nobel science prize winners



#### **Andor Technology**

part of Nanotechnology Tools




The Business of Science®

Good performance

Seven new product launches for materials and life sciences applications

- New Managing Director appointed May 2014
- Integration programme on track






#### **Industrial Products**

analytical systems for quality control, environmental and compliance testing, and components for industry and research



The Business of Science®

- Successful launch of X-MET8000 hand-held analyser into scrap and PMI markets
- Delivery of multiple compressors for radio telescope project in South Africa
- Expansion of addressable market for superconducting wire
- RMG and RoentgenAnalytik integrating well







© Oxford Instruments 2014 Page 18

#### **Service**





- New business opportunities in the US
- Good growth in service contracts and spares
- Dedicated service repair centre opened in India



### **Summary and Outlook**



- Challenging first half
- Strong order intake supports H2 performance
- Full year performance around the lower end of market expectations
- Continued focus on developing innovative new products
- Growing market share in core areas of physical science and extending reach into adjacent life science markets

#### Disclaimer



The Business of Science®

This presentation is prepared for and addressed to authorised persons within the meaning of the Financial Services and Markets Act 2000 (FSMA). The information contained in this presentation is not for publication, distribution or reproduction, in whole or in part, to any persons outside the jurisdiction of this Act. The Company, its Directors, employees, agents or advisers do not accept or assume responsibility to any other person to whom this presentation is shown or into whose hands it may come and any such responsibility or liability is expressly disclaimed.

Statements contained in this presentation are based on the knowledge and information available to the Company's Directors at the date it was prepared and therefore the facts stated and views expressed may change after that date. By their nature, any statements concerning the risks and uncertainties facing the Company in this presentation involve uncertainty since future events and circumstances can cause results and developments to differ materially from those anticipated. To the extent that this presentation contains any statement dealing with any time after the date of its preparation such statement is merely predictive and speculative as it relates to events and circumstances which are yet to occur. The Company undertakes no obligation to update these forward-looking statements.

The information in this presentation shall not constitute or be deemed to constitute any offer or invitation to invest in or otherwise deal in shares or other securities of Oxford Instruments plc.

All information in the presentation is the property of Oxford Instruments plc.